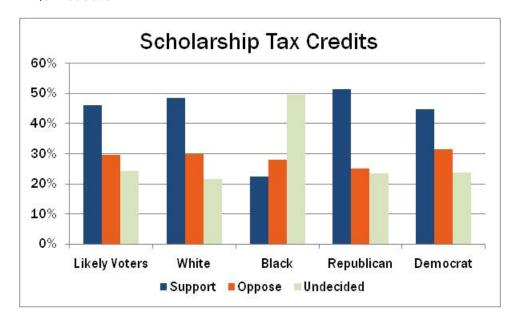
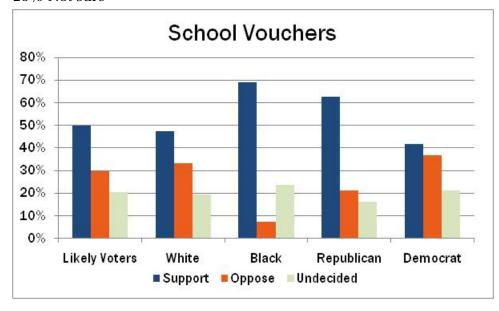
## Pennsylvania Survey of 500 Likely Voters Conducted November 1, 2010 By Pulse Opinion Research Toplines

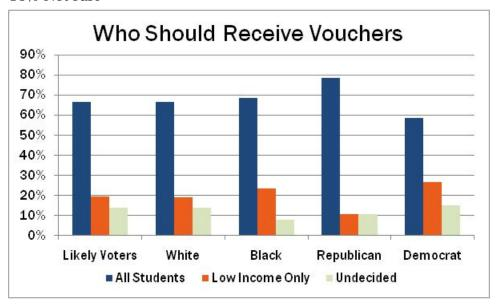
- 1) Would you support or oppose tax-credit scholarship funds, which help parents pay the costs at the school of their choice?
  - 46% Support
  - 30% Oppose
  - 24% Not sure



- 2) Would you support or oppose education vouchers, which help parents pay the costs at the school of their choice?
  - 50% Support
  - 30% Oppose
  - 20% Not sure



- 3) Would you prefer that all students in all public schools be eligible to receive vouchers or scholarship funds, or would you prefer that school choice only go to low-income students in poorly performing schools?
  - 67% You prefer that all students in all public schools be eligible to receive vouchers
  - 20% You prefer that school choice only go to low-income students in poorly performing schools
  - 14% Not sure



**NOTE:** Margin of Sampling Error, +/- 4 percentage points with a 95% level of confidence

## Pennsylvania Survey of 500 Likely Voters Conducted November 1, 2010 By Pulse Opinion Research

## **Full Results**

1) Would you support or oppose tax-credit scholarship funds, which help parents pay the costs at the school of their choice?

	Total	Ger	nder	Race		
	LV's	Male	Female	White	Black	Other
Support	46%	47%	45%	49%	22%	49%
Oppose	30%	29%	30%	30%	28%	28%
Not sure	24%	24%	25%	22%	50%	23%

	Age							
	18-29	18-29 30-39 40-49 50-64 65+						
Support	68%	45%	48%	44%	40%			
Oppose	<b>11</b> %	37%	32%	33%	25%			
Not sure	21%	18%	21%	23%	35%			

	Party			ldeology			
	Republican Democrat Other		Conservative	Moderate	Liberal	Not sure	
Support	51%	45%	34%	51%	42%	41%	82%
Oppose	25%	31%	37%	26%	34%	32%	0%
Not sure	23%	24%	29%	23%	24%	28%	18%

	Income							
	Under	\$20K-	\$40K-		\$75K-			
	\$20K	\$40K	\$60K	\$60K-\$75K	\$100K	\$100K+		
Support	52%	57%	42%	41%	34%	44%		
Oppose	20%	16%	38%	35%	38%	39%		
Not sure	28%	27%	19%	24%	28%	17%		

	Married Yes No		Children at Home		
			Yes	No	
Support	46%	48%	56%	42%	
Oppose	31%	24%	27%	31%	
Not sure	23%	28%	17%	28%	

2) Would you support or oppose education vouchers, which help parents pay the costs at the school of their choice?

	Total	Gei	nder	Race		
	LV's	Male	Female	White	Black	Other
Support	50%	54%	46%	47%	69%	58%
Oppose	30%	27%	32%	33%	7%	10%
Not sure	20%	19%	21%	19%	24%	32%

	Age							
	18-29	30-39	40-49	50-64	65+			
Support	49%	54%	47%	50%	49%			
Oppose	44%	18%	27%	33%	27%			
Not sure	7%	28%	26%	17%	24%			

	Party			Ideology			
	Republican	Democrat	Other	Conservative	Moderate	Liberal	Not sure
Support	63%	42%	38%	58%	42%	45%	42%
Oppose	21%	37%	<b>32</b> %	25%	29%	41%	0%
Not sure	16%	21%	31%	17%	30%	15%	58%

	Income							
	Under	\$20K-	\$40K-		\$75K-			
	\$20K	\$40K	\$60K	\$60K-\$75K	\$100K	\$100K+		
Support	64%	52%	45%	41%	56%	49%		
Oppose	8%	29%	28%	40%	39%	43%		
Not sure	28%	19%	27%	19%	5%	9%		

	Mari	ried	Children at Home		
	Yes No		Yes	No	
Support	52%	43%	48%	51%	
Oppose	29%	31%	31%	29%	
Not sure	19%	25%	21%	20%	

3) Would you prefer that all students in all public schools be eligible to receive vouchers or scholarship funds, or would you prefer that school choice only go to low-income students in poorly performing schools?

	Total	Gender		Race		
	LV's	Male	Female	White	Black	Other
All Students	67%	72%	61%	67%	68%	63%
Low Income Only	20%	13%	26%	19%	24%	16%
Not sure	14%	15%	13%	14%	8%	21%

		Age						
	18-29	30-39	40-49	50-64	65+			
All Students	76%	67%	61%	68%	64%			
Low Income Only	24%	24%	20%	19%	15%			
Not sure	0%	9%	19%	14%	21%			

	Party			Ideology			
	Republican	Democrat	Other	Conservative	Moderate	Liberal	Not sure
All Students	79%	58%	57%	79%	66%	42%	100%
Low Income Only	11%	27%	24%	11%	16%	42%	0%
Not sure	11%	15%	19%	10%	17%	16%	0%

	Income						
	Under \$20K	\$20K- \$40K	\$40K- \$60K	\$60K-\$75K	\$75K- \$100K	\$100K+	
All Students	70%	78%	68%	54%	66%	58%	
Low Income Only	16%	12%	21%	18%	24%	30%	
Not sure	14%	10%	10%	27%	10%	12%	

	Mari	ried	Children at Home		
	Yes	No	Yes	No	
All Students	69%	59%	62%	69%	
Low Income Only	18%	25%	25%	17%	
Not sure	13%	16%	14%	14%	